



TAX HELP MONTANA





Earned Income Tax Credit And Volunteer Income Tax Assistance OUTREACH PROJECT



To Help Working Families

....Put More Money In Their Pockets

For Discussion...

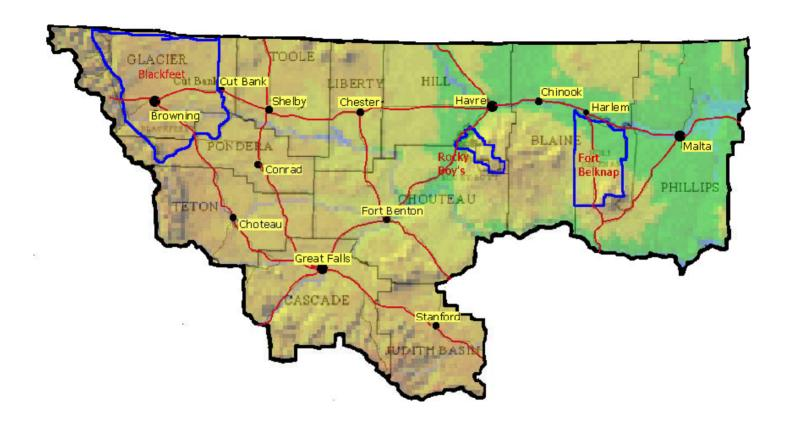
Tax Help Montana

Building Partnerships

Outreach

Linking EITC to future personal wealth creation programs

Earned Income Tax Credit In Northcentral Montana



\$19.2 Million in EITC Benefits Paid to 11,595 families in Tax Year 2001

EITC Breakdown

- Northcentral Montana has 16% of the State's Total Tax Filers;
- But 19% of EITC Filers
- Average Northcentral Montana EITC refund is \$1,900.00
- State average is \$1,700.00

A significant portion of eligible filers miss out on thousands of dollars annually

WHY? People fail to file taxes.

- 1. Many eligible filers do not know about the earned income tax credit.
- 2. Some low-income families are not required to file, due to past year's low earnings.
- 3. Others may know about the credit, but fear that they'll lose eligibility for other benefits.

The only way to claim the EITC is to file a tax return.

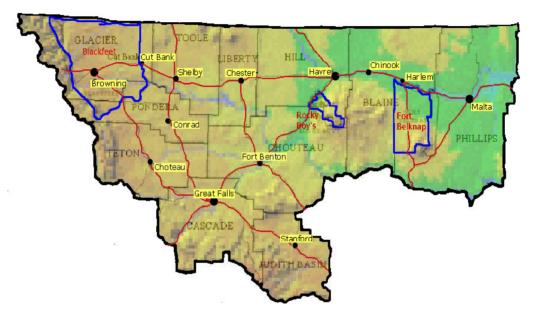
You've earned it, why not claim it?

Types of eligible families less likely to claim the credit include those:

- With lower incomes
- With a history of welfare receipt
- With larger families
- Whose first language is not English

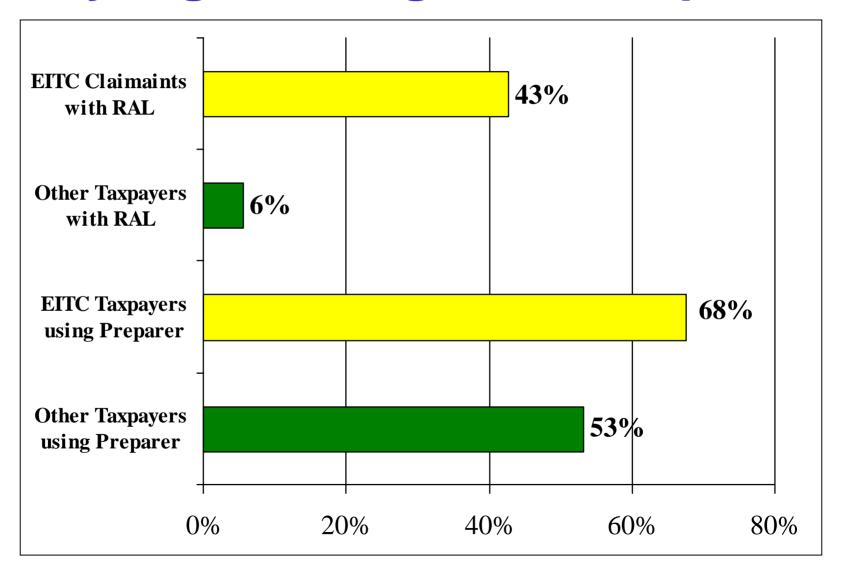
From: January 2003 AECF Study - The Brookings Institution - EITC Series

Economic Impact in Northcentral Montana

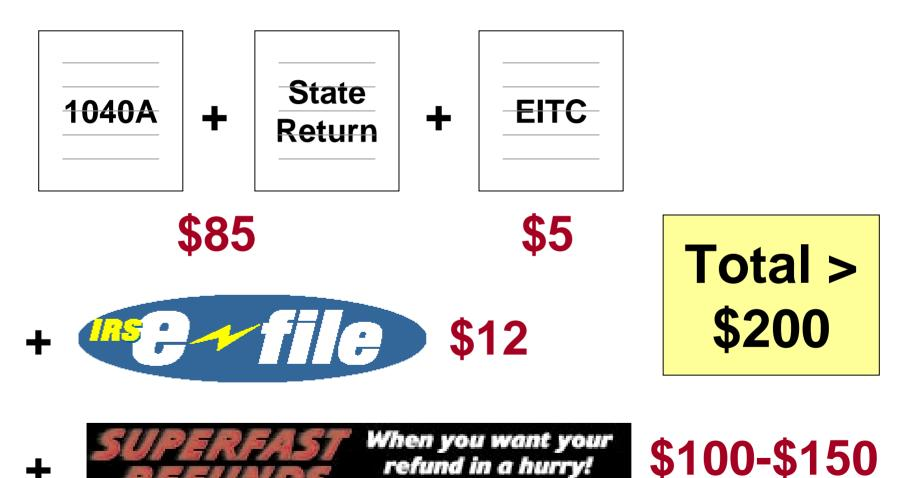


As much as \$4 million of \$19 million is not claimed each year. Effective EITC Outreach Campaigns can increase filings by 10% or for NC Montana: \$1.9 million.

Use of paid preparers & refund loans very high among EITC recipients



Many families who claim the credit pay a high price to obtain it





2001 Tax Year		Household:	EITC	EITC Credit	Rapid	Rapid
		Filing		Amount	Refund	percent
Chinook	Blaine	1,118	151	237,507	25	16.56%
Harlem	Blaine	977	381	751,057	162	42.52%
Hays	Blaine	306	184	369,929	77	41.85%
Hogeland	Blaine	63	3	•	0	0.00%
Lloyd	Blaine	35	2	2,594	0	0.00%
Turner	Blaine	148	16	19,900	0	0.00%
Zurich	Blaine	30	4	6,254	0	0.00%
Belt	Cascade	764	91	135,358	15	16.48%
Black Eagle	Cascade	601	134	217,994	38	28.36%
Cascade	Cascade	868	106	•	21	19.81%
Fort Shaw	Cascade	324	35	53,620	0	0.00%
Great Falls	Cascade	6,073	1,137	1,768,178	436	38.35%
Great Falls	Cascade	834	144	217,049	43	29.86%
Great Falls	Cascade	11,079	1,369	2,125,506	427	31.19%
Great Falls	Cascade	13,675	2,073	3,222,560	755	36.42%
Great Falls	Cascade	363	54	83,911	10	18.52%
Malmstrom A F B	Cascade	28	3	3,666	0	0.00%
Monarch	Cascade	84	8	11,995	0	0.00%
Neihart	Cascade	35	4	5,819	О	0.00%
Sand Coulee	Cascade	351	33	43,663	0	0.00%
Simms	Cascade	169	26	43,394	0	0.00%

EITC Data for Northcentral Montana 2001 Tax Filings by Zip Codes

2001 Tax Year		Households	EITC	EITC Credit	Rapid	Rapid
Ctaakatt	Casaada	Filing 169	31	Amount	Refund	percent
Stockett Sun River	Cascade Cascade	316	24	46,746	0	0.00%
Ulm	Cascade	426	42	34,938 63,434	0 10	0.00%
	Cascade	506	42 98	•	28	23.81%
Vaughn Big Sandy		509	79	160,532	0	28.57%
Big Sandy	Chouteau		79 8	120,791		0.00%
Carter	Chouteau	155		11,776	0	0.00%
Floweree	Chouteau	102	12	12,615	0	0.00%
Fort Benton	Chouteau	910	119	166,724	0	0.00%
Geraldine	Chouteau	268	39	65,938	0	0.00%
Highwood	Chouteau	205	25	39,275	0	0.00%
Loma	Chouteau	104	19	26,090	0	0.00%
Babb	Glacier	160	61	105,759	35	57.38%
Browning	Glacier	2,629	1,491	2,915,968	1,185	79.48%
Cut Bank	Glacier	2,264	298	517,414	146	48.99%
East Glacier Park	Glacier	240	61	85,998	27	44.26%
Box Elder	Hill	860	481	916,605	315	65.49%
Gildford	Hill	164	8	12,298	0	0.00%
Havre	Hill	5,833	909	1,496,374	273	30.03%
Hingham	Hill	119	14	24,943	0	0.00%
Inverness	Hill	72	9	13,543	0	0.00%
Kremlin	Hill	109	10	11,350	0	0.00%
Rudyard	Hill	218	21	37,519	0	0.00%
Geyser	Judith Basin	139	28	38,845	0	0.00%
Hobson	Judith Basin	252	38	62,060	0	0.00%
Moccasin	Judith Basin	98	14	24,952	0	0.00%
Raynesford	Judith Basin	88	7	10,504	0	0.00%
Stanford	Judith Basin	490	47	60,329	0	0.00%
Chester	Liberty	837	58	80,325	0	0.00%
Joplin	Liberty	143	14	24,997	0	0.00%
Lothair	Liberty	14	1	663	0	0.00%
Whitlash	Liberty	27	6	9,156	0	0.00%

2001 Tax Year		Households	EITC	EITC Credit	Rapid	Rapid
	51 1111	Filing		Amount	Refund	percent
Dodson	Phillips	230	88	145,135	32	36.36%
Loring	Phillips	58	11	16,024	0	0.00%
Malta	Phillips	1,383	203	315,561	39	19.21%
Whitewater	Phillips	87	11	20,655	0	0.00%
Zortman	Phillips	42	9	13,355	0	0.00%
Brady	Pondera	247	32	42,973	0	0.00%
Conrad	Pondera	1,766	211	318,974	53	25.12%
Dupuyer	Pondera	73	9	14,309	0	0.00%
Heart Butte	Pondera	276	180	362,562	150	83.33%
Ledger	Pondera	144	6	8,602	0	0.00%
Valier	Pondera	711	59	89,353	0	0.00%
Bynum	Teton	57	10	20,794	0	0.00%
Choteau	Teton	1,372	161	239,886	16	9.94%
Dutton	Teton	317	38	63,430	0	0.00%
Fairfield	Teton	852	107	176,204	0	0.00%
Pendroy	Teton	167	4	5,567	0	0.00%
Power	Teton	303	31	54,170	0	0.00%
Ethridge	Toole	29	5	7,138	0	0.00%
Galata	Toole	158	8	12,538	0	0.00%
Kevin	Toole	92	17	31,454	11	64.71%
Oilmont	Toole	50	10	15,726	0	0.00%
Shelby	Toole	1,581	254	380,210	75	29.53%
Sunburst	Toole	327	27	39,484	0	0.00%
Sweet Grass	Toole	195	12	17,631	0	0.00%
Regional Total State Total		66,868 414,636	11,533 63,125	19,091,802 99,706,500	4,404 17,951	38.19%

Source: Brookings Institution EITC Calculator: www.brookings.edu/urban/eitc

Rapid Refund Breakdown

- Use of Rapid Refunds is Higher than the State Average in Northcentral Montana.
- 38% of Northcentral Montana EITC Filers use the Rapid Refund;
- 28% Montana EITC Filers use the Rapid Refund
- \$1.1 million of NC Montana EITC used for Rapid Refund and Paid Tax Preparers

Linking the Pieces

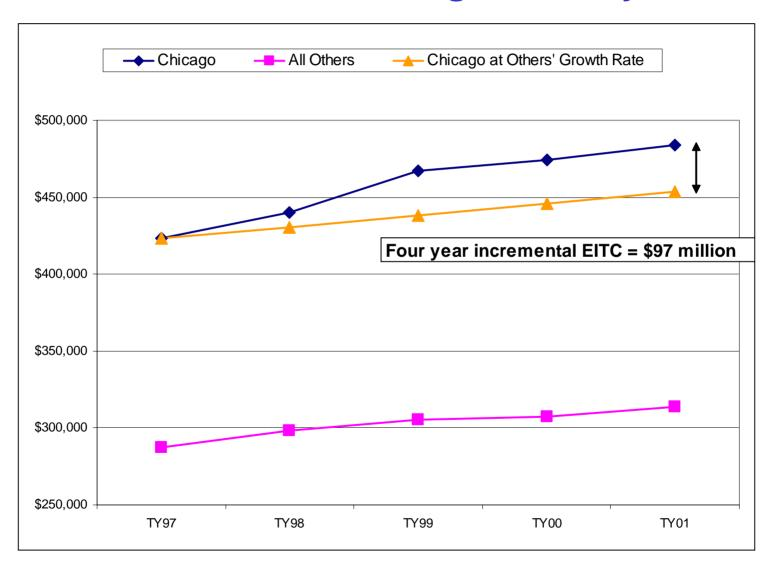
EITC Awareness and Education

Tax Help Montana

Asset
Development
Coalition

Asset Building

Outreach: City of Chicago's outreach campaign boosted the EITC dollars flowing to the city's families



That's Great for Chicago. How Will We Find Our Way in Montana?



IRS Rural Strategy '05

- The Old Plantation Belt These are primarily black populations with high poverty levels on the southern coastal plain, especially from North Carolina through Louisiana.
- Mid South Delta These are the poorest areas of the Mid South Mississippi river delta area. Population traditionally consisted of Blacks and non-Hispanic Whites.
- Appalachia The vast majority of inhabitants in this region are non-Hispanic Whites. There is a high rate of disability in this area.
- Northcentral Montana This 31,000 square mile region (the size of North Carolina) with a population of 150,000 is home to 20,000 Native Americans living in cities and on three reservations.
- Southwest This area contains the highest concentration of traditional Hispanic populations. Principal areas are the southwest, especially Texas and New Mexico.

Tax Help Montana brings people and organizations together...

- 1) Connect with Working Families and Employers
- 2) Put working class individuals on a Path to Home Ownership.
- 3) Learn Strategies for Frontier & Native America
- 4) Be a Proactive Catalyst for National Change



Proposed Rural Outreach Strategies

- Use our contact with low-income population to educate about EITC.
- Provide Free Tax Preparation Sites (the Region is Currently Underserved)
- Incorporate asset building / financial literacy options into the process.



Why is there a need for asset building & financial literacy services?

- 22% of families with less than \$25,000 in income lack a bank account of any kind
- Dependency on Check Cashers, Payday Loans, Refund Anticipation Loans, etc.
- Lack of participation in existing home ownership programs and other financial literacy programs.

Building Assets Builds Community

Homeownership

- Increases property values
- Decreases residential mobility
- Increases property maintenance
- Increases social and civic involvement

QuickTime™ and a TIFF (Uncompressed) decompressor are needed to see this picture.

Why is IRS interested in Community-Based Coalitions?



- Ensure all eligible families receive tax credits
- Shared mission to assist working families
- Low income workers have a fear/mistrust of the Government & IRS specifically
- Use trusted organizations to distribute materials

Information Outreach

- www.montanafreefile.org
- 1 800 666 6124 ext: 31
- www.cccsmt.org
- Paycheck Stuffers (City/County/Employers)
- Public Service Announcements
- Press Coverage
- Fliers & Posters



Resource Sites

- www.irs.gov/Individuals > Partnering...
- www.irs-eitc.info/SPEC/
- www.eitc-info.net
- www.cbpp.org
- www.tax-coalition.org
- www.brookings.org (key word: EITC)





Nothing But Blue Skies Ahead!





Tax Help Montana





